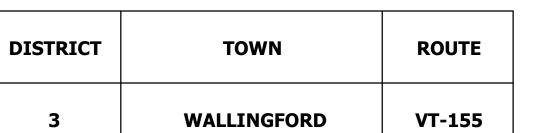
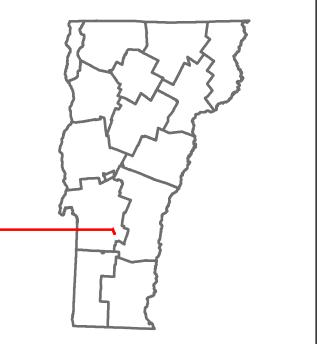


Route Log and Progress Chart

DRAFT Please Note: Errors and Omissions May Exist. Contact the VTrans Mapping Section with questions or concerns.



Page Total Mileage: 0.412 mi





VT-155

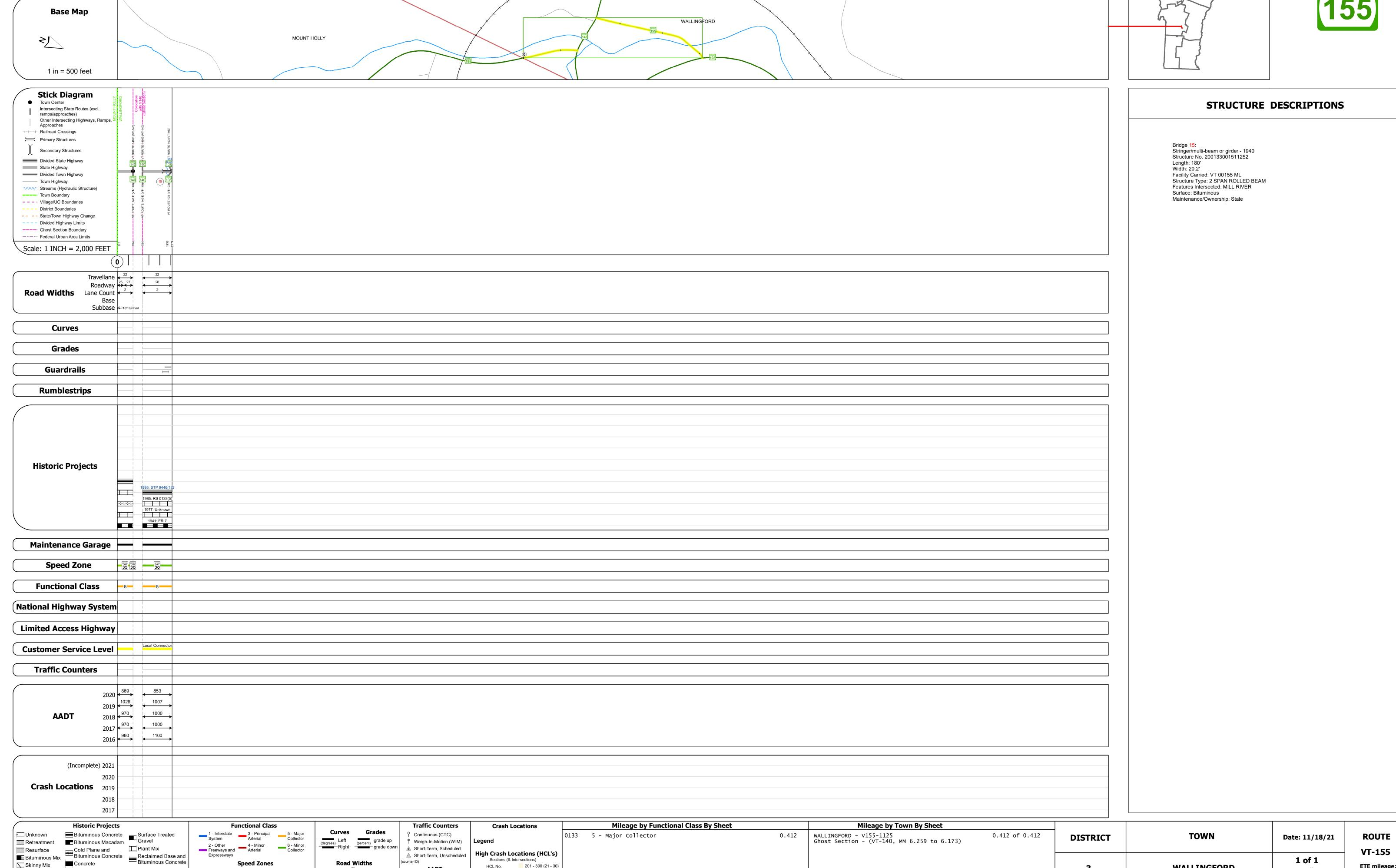
9.878 to 10.29

1 of 1

TWN mileage:

0.0 to 0.412

WALLINGFORD



Page Total Mileage: 0.412 mi

Skinny Mix Concrete

▲ Short-Term, Scheduled

△ Short-Term, Unscheduled

High Crash Locations (HCL's)

1 - 100 (1 - 10) 301 - 400 (31 - 40)

201 - 300 (21 - 30

Sections (& Intersections)