

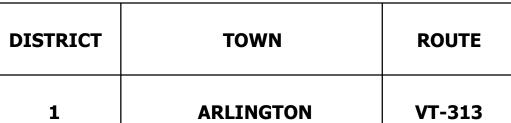
Route Log and Progress Chart

Sections (& Intersections)

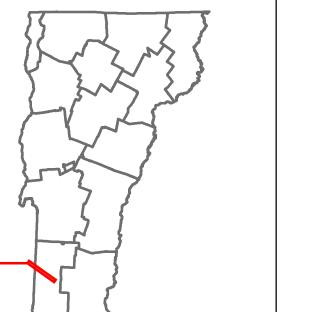
HCL No. 201 - 300 (21 - 30)

1 - 100 (1 - 10) 301 - 400 (31 - 40)

DRAFT Please Note: Errors and Omissions May Exist. Contact the VTrans Mapping Section with questions or concerns.



Page Total Mileage: 0.325 mi





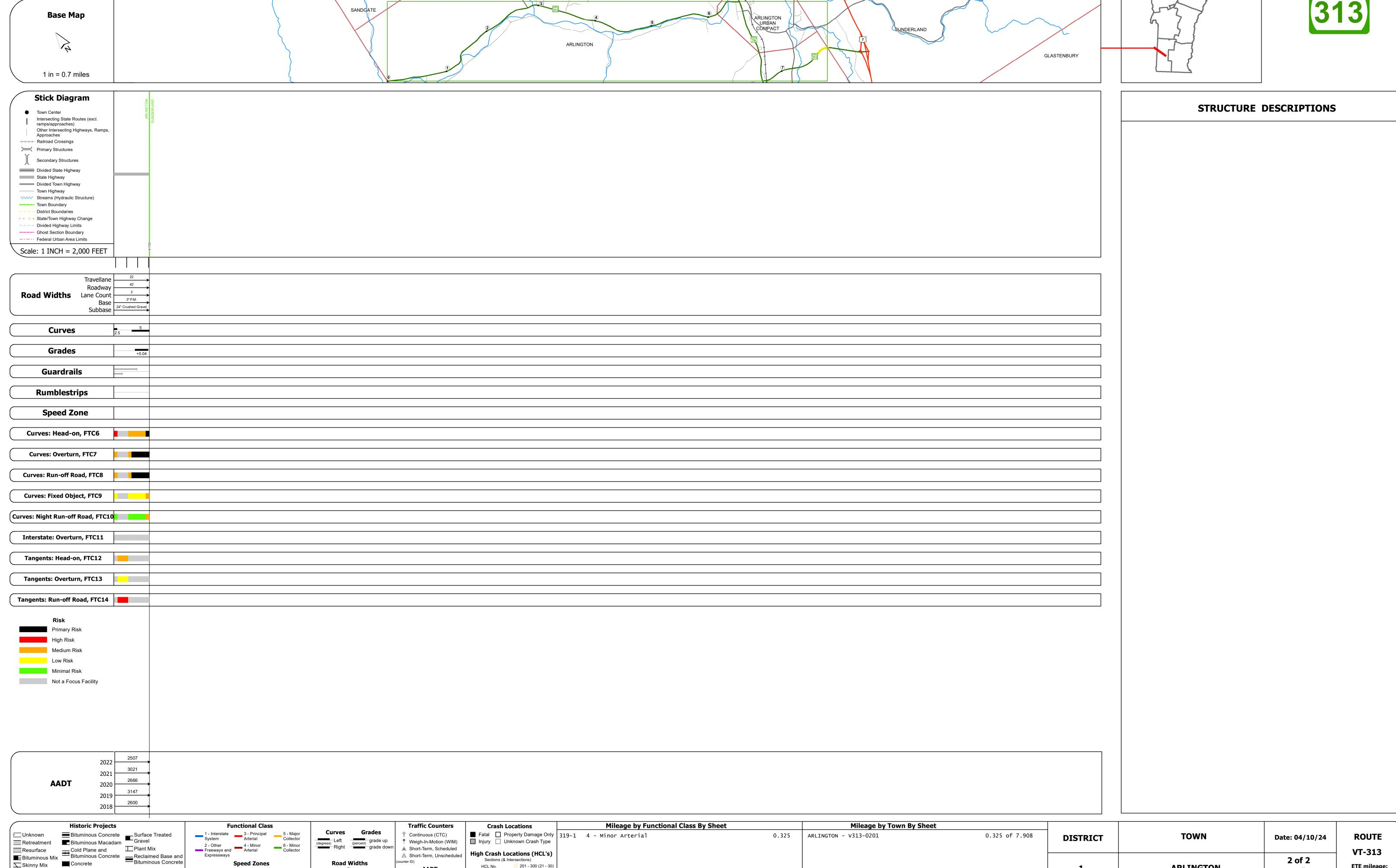
2 of 2

TWN mileage:

7.583 to 7.908

ARLINGTON

ETE mileage: 7.583 to 7.908



Page Total Mileage: 0.325 mi

Skinny Mix Concrete

ःः Bituminous Seal **∑** Gravel