## CERTIFICATE OF HIGHWAY MILEAGE YEAR ENDING FEBRUARY 10, 2013

Fill out form, make and file copy with the Town Clerk, and mail ORIGINAL, before February <del>20, 2013 to:</del>				
Vermont Agency of Transportation, Division of Policy, Planning and Intermodal Developmen	, Received			
One National Life Drive, Montpelier, VT 05633.				
We, the members of the legislative body of NORWICH in WINDSOR	JANU 2013			
on an oath state that the mileage of highways, according to Vermont Statutes Annotated, Title	19, Section 305, & Intermodal			
added 1985, is as follows:	Development Division			
PART I - CHANGES_TOTALS - Please fill in and calculate totals.	na andrena di un papane anna di meno presi vento si terro venzi anti anti di a da segli di di dell'estato and d			

Town Highways	Previous Mileage	Added Mileage	Subtracted Mileage	Total	Scenic Highways
Class 1	0.000			0.000	0.000
Class 2	14.550		l · · · ·	14.550	0.000
Class 3	61.22			61.22	5.220
State Highway	18.341			18.341	0.000
Total	94.111	and a second start of the second start of the second start start start of the second start start start of the second start st			5.220
* Class 1 Lane	0.000			0.000	0.000
* Class 4	19.13			19.13	
* Legal Trail	2.16			2,16	
* Unidentified Corridor	0.00			0.00	

\* Mileage for Class 1 Lane, Class 4, Legal Trail, and Unidentified Corridor classifications are NOT included in total.

PART II - INFORMATION AND DESCRIPTION OF CHANGES SHOWN ABOVE.

1. NEW HIGHWAYS: Please attach Selectmen's "Certificate of Completion and Opening".

2. DISCONTINUED: Please attach SIGNED copy of proceedings (minutes of meeting).

3. RECLASSIFIED/REMEASURED: Please attach SIGNED copy of proceedings (minutes of meeting).

4. SCENIC HIGHWAYS: Please attach a copy of order designating/discontinuing Scenic Highways.

IF THERE ARE NO	O CHANGES IN MILEAGE: Check	box and sign belo	w. [√]	
	ATURES - PLEASE SIGN. men/ Trustees Signatures:	NFus		Town hange
	ure: Berrie J. Mund AL and return it for Transportation		Date Filed:	1/22/13
AGENCY OF TRA	ANSPORTATION APPROVAL:	Signed copy wi	ll be returned a	to T/C/V Clerk.
APPROVED:	Representative Agency of Trans Johnathan Cre	portation	DATE:	1/28/2013

District 4

**District** 4

## CERTIFICATE OF HIGHWAY MILEAGE YEAR ENDING FEBRUARY 10, 2013

Fill out form, make and file copy with the Town Clerk, and mail ORIGINAL, before February 20, 2013 to: Vermont Agency of Transportation, Division of Policy, Planning and Intermodal Development, One National Life Drive, Montpelier, VT 05633.

We, the members of the legislative body of NORWICH

in WINDSOR County

on an oath state that the mileage of highways, according to Vermont Statutes Annotated, Title 19, Section 305, added 1985, is as follows:

## **PART I - CHANGES \_TOTALS - Please fill in and calculate totals.**

Town Highways	Previous Mileage	Added Mileage	Subtracted Mileage	Total	Scenic Highways
Class 1	0.000				0.000
Class 2	14.550			<i>2</i>	0.000
Class 3	61.22				5.220
State Highway	18.341				0.000
Total	94.111				5.220
Class 1 Lane	0.000				0.000
Class 4	19.13				
Legal Trail	2.16				
Unidentified Corridor	0.00				

\* Mileage for Class 1 Lane, Class 4, Legal Trail, and Unidentified Corridor classifications are NOT included in total.

PART II - INFORMATION AND DESCRIPTION OF CHANGES SHOWN ABOVE.

1. NEW HIGHWAYS: Please attach Selectmen's "Certificate of Completion and Opening".

2. DISCONTINUED: Please attach SIGNED copy of proceedings (minutes of meeting). I-91 Exit 13 Ramp A - removal of slip ramp and map change - no change in Mileage

3. RECLASSIFIED/REMEASURED: Please attach SIGNED copy of proceedings (minutes of meeting).

4. SCENIC HIGHWAYS: Please attach a copy of order designating/discontinuing Scenic Highways.

IF THERE ARE N	O CHANGES IN MILEAGE: Check	k box and sign below. [ ]	
PART III - SIGN	ATURES - PLEASE SIGN.		
Selectmen/ Alder	men/ Trustees Signatures:		
T/C/V Clerk Signat	ure:	Date Filed:	
Please sign ORIGI	NAL and return it for Transportation	ı signature.	
AGENCY OF TR	ANSPORTATION APPROVAL:	Signed copy will be returned to T/C/V Cler	<i>k</i> .
APPROVED:		<i>DATE:</i>	
	<b>Representative</b> , Agency of Tran	sportation	

## CERTIFICATE OF HIGHWAY MILEAGE YEAR ENDING FEBRUARY 10, 2013

Fill out form, make and file copy with the Town Clerk, and mail ORIGINAL, before February 20, 2013 to: Vermont Agency of Transportation, Division of Policy, Planning and Intermodal Development, One National Life Drive, Montpelier, VT 05633.

We, the members of the legislative body of NORWICH

in WINDSOR County

on an oath state that the mileage of highways, according to Vermont Statutes Annotated, Title 19, Section 305, added 1985, is as follows:

PART I -	<b>CHANGES</b>	TOTALS -	Please fill	in and	calculate	totals.

Town Highways	Previous Mileage	Added Mileage	Subtracted Mileage	Total	Scenic Highways
Class 1	0.000				0.000
Class 2	14.550				0.000
Class 3	61.22				5.220
State Highway	18.341	. 1			0.000
Total	94.111				5.220
Class 1 Lane	0.000				0.000
Class 4	19.13				
Legal Trail	. 2.16		. 1	,	
Unidentified , Corridor	0.00		· ]		

\* Mileage for Class 1 Lane, Class 4, Legal Trail, and Unidentified Corridor classifications are NOT included in total.

### PART II - INFORMATION AND DESCRIPTION OF CHANGES SHOWN ABOVE.

1. NEW HIGHWAYS: Please attach Selectmen's "Certificate of Completion and Opening".

- 2. DISCONTINUED: Please attach SIGNED copy of proceedings (minutes of meeting). I-91 Exit 13 Ramp A - removal of slip ramp
- 3. RECLASSIFIED/REMEASURED: Please attach SIGNED copy of proceedings (minutes of meeting).
- 4. SCENIC HIGHWAYS: Please attach a copy of order designating/discontinuing Scenic Highways.

IF THERE ARE NO	O CHANGES IN MILEAGE: CI	eck box and sign b	elow. []	
	ATURES - PLEASE SIGN. men/ Trustees Signatures:			
T/C/V Clerk Signat	ure:		Date Filed:	,
Please sign ORIGIN	NAL and return it for Transporta	tion signature.		~
AGENCY OF TR	ANSPORTATION APPROVA	L: Signed copy	will be returned to T/C/V Clerk.	
APPROVED:			DATE:	
	Representative, Agency of T	ransportation		

## Moulton, Sara

From:Garbacik, NickSent:Thursday, November 01, 2012 1:34 PMTo:Moulton, SaraSubject:RE: Norwich - STP HES 0170(4)

Oh, you're right! I'll have to look into that!

From: Moulton, Sara Sent: Thursday, November 01, 2012 11:59 AM To: Garbacik, Nick Subject: RE: Norwich - STP HES 0170(4)

If I look on sheet 2 (link below), I think I want to get sheet 134 Norwich 0170 Off Ramp Layout, but the sheets only go to 77.

http://aotdpr/diwebstore/State\_and\_US\_Routes/jobframe.asp?AID=State%5Fand%5FUS%5FRoutes&PID=76488&SID=1 401095

Please let me know if I am missing something or am misunderstanding the sheets. Sara

From: Garbacik, Nick Sent: Thursday, November 01, 2012 11:39 AM To: Moulton, Sara Subject: RE: Norwich - STP HES 0170(4)

Hi Sara,

You'll find this one here:

http://aotdpr/diwebstore/State and US Routes/documenttoc.asp?AID=State%5Fand%5FUS%5FRoutes&PID=76488

From: Moulton, Sara Sent: Thursday, November 01, 2012 10:17 AM To: Garbacik, Nick Subject: Norwich - STP HES 0170(4)

Are As-Builts available for Norwich - STP HES 0170(4) PIN 08C104?

I looked in DPR but didn't find it there.

Sara Moulton, GISP Mapping & GIS Specialist, Mapping Unit Division of Policy and Planning Vermont Agency of Transportation (VTrans) Tel: 802-828-2109

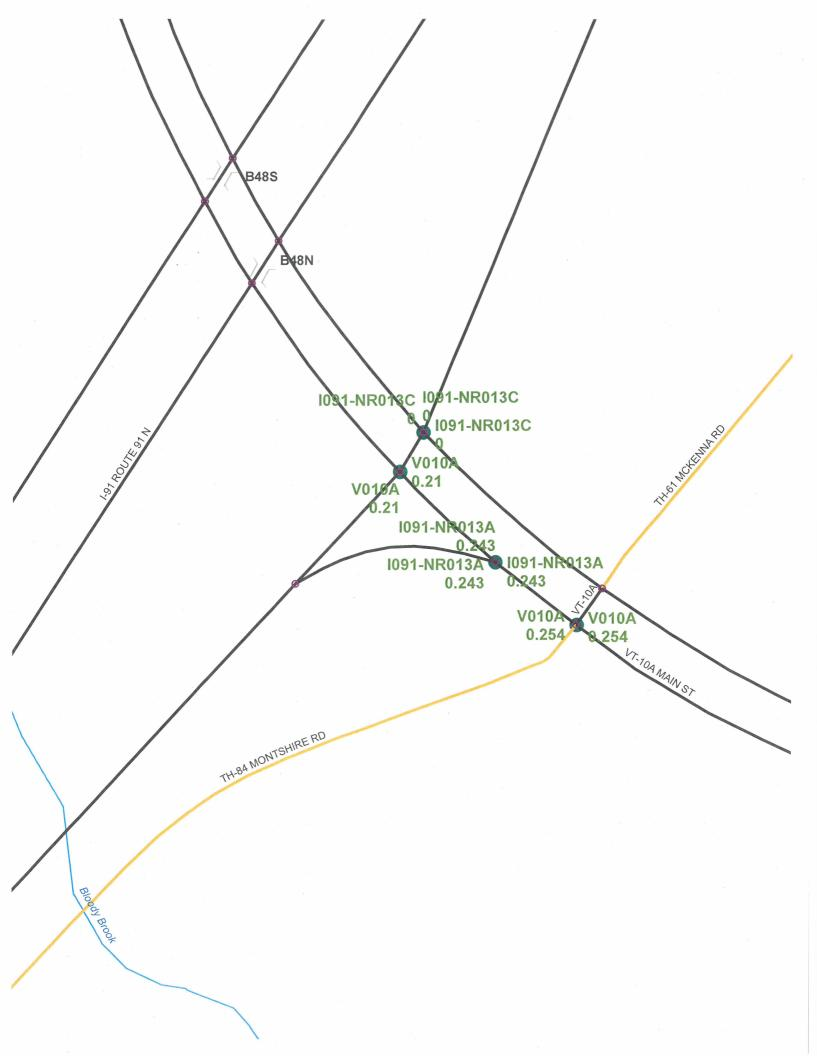
## Moulton, Sara


From: Sent: To: Subject: Moulton, Sara Thursday, November 01, 2012 10:17 AM Garbacik, Nick Norwich - STP HES 0170(4)

Are As-Builts available for Norwich - STP HES 0170(4) PIN 08C104?

I looked in DPR but didn't find it there.

Sara Moulton, GISP Mapping & GIS Specialist, Mapping Unit Division of Policy and Planning Vermont Agency of Transportation (VTrans) Tel: 802-828-2109





INDEX OF SHEETS SEE SHEET 2

540 Commercial Stree Manchester, NH 03101 Tel: (603) 668-8223

Fax: (603) 668-8802 emall: cld@cldengIneers.com

**CONVENTIONAL SYMBOLS** 

gine • New Hampshire • Vermont

**BEGIN STP 2206(1)S** WILDER STATE HIGHWAY STA H 0+00.00 (MM 0.000)

END STP 2206(1)S WILDER STATE HIGHWAY STA H 39+08.67 (MM 0.740)

> **BEGIN STP 2206(1)S US ROUTE 5** STA 254+18.00 (MM 4.814)

**STP HES 0170(4)** I-91 NB OFF RAMP STA 3+00.00 TO STA 6+54.00



-5

COUNTY LINE

LIMITS OF ACCESS

POINT OF ACCESS

TOWN LINE

FENCE LINE

STONE WALL TRAVELED WAY

GUARD RAIL

RAILROAD SURVEY LINE

CULVERT

TREES

-0385 -0144 -0148

07 03 08

0000

POWER POLE

TELEPHONE POLE

PROPERTY LINE

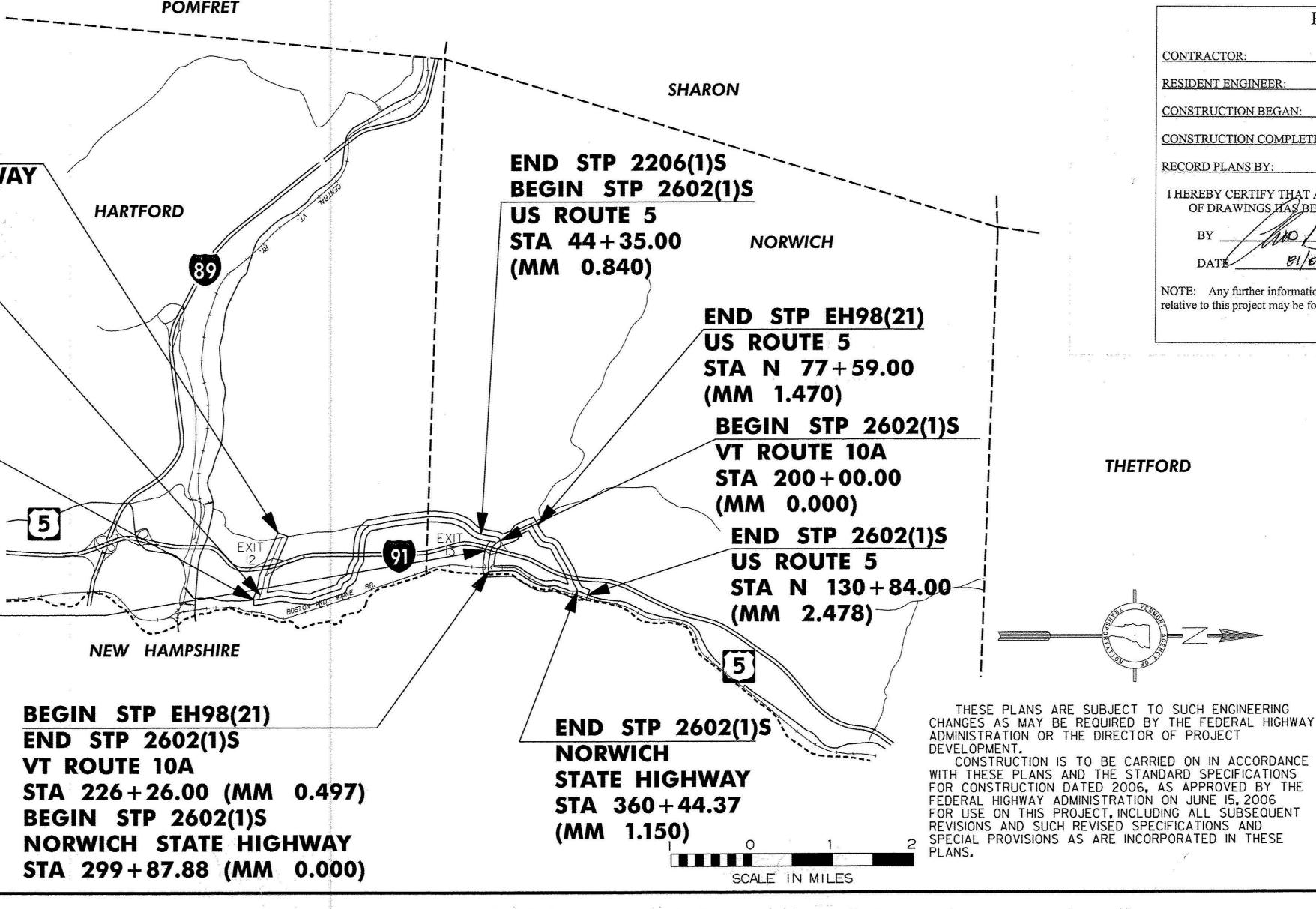
SLOPE RIGHTS

TOE OF SLOPE

TOP OF CUT

R.O.W. TAKING LIN

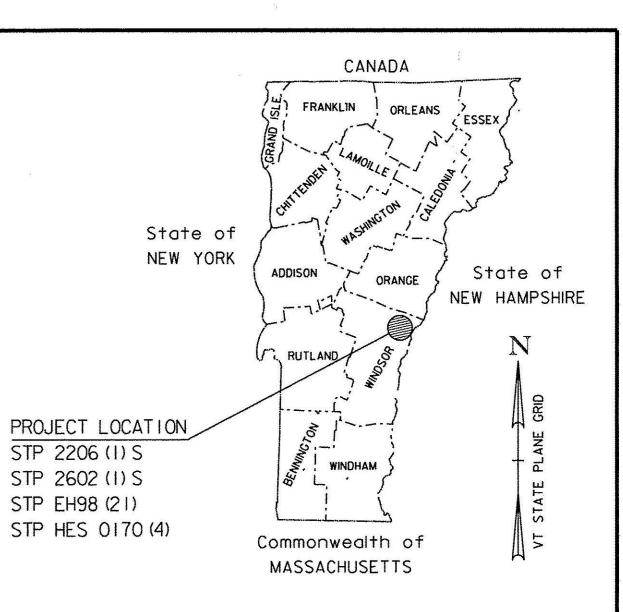
CONTROL OF ACCESS



TOWNS OF HARTFORD & NORWICH COUNTY OF WINDSOR WILDER STATE HIGHWAY, US ROUTE 5, VT ROUTE 10A, NORWICH STATE HIGHWAY & I-91 NB OFF RAMP

PROPOSED IMPROVEMENT

STATE OF VERMONT AGENCY OF TRANSPORTATION



	P. 4
REC	CORD PLANS
CONTRACTOR:	PIKE INDUSTRIES, INC. – BERLIN, VT
RESIDENT ENGINEER:	CHRIS BARKER
CONSTRUCTION BEGAN:	JUNE 26, 2009
CONSTRUCTION COMPLETE:	DECEMBER 8, 2009
RECORD PLANS BY:	CHRIS BARKER & C. PIERCE
I HEREBY CERTIFY THAT ALL OF DRAWINGS HAS BEEN A	THE CONSTUCTION REQUIRED BY THIS SET
BY AND TO	RESIDENT ENGINEER
DATE 01/03	12
NOTE: Any further information correlative to this project may be found a	ncerning final quantities, amounts or other details at Central Files in the electronic archives.

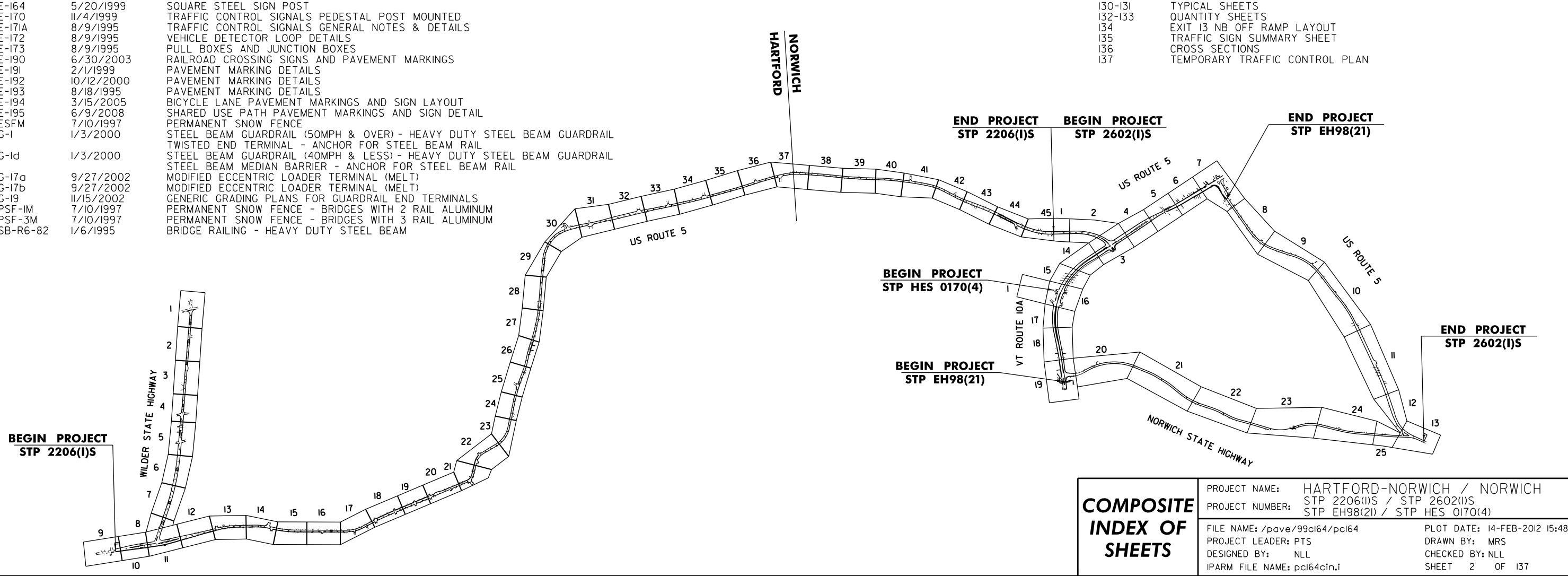
## THETFORD

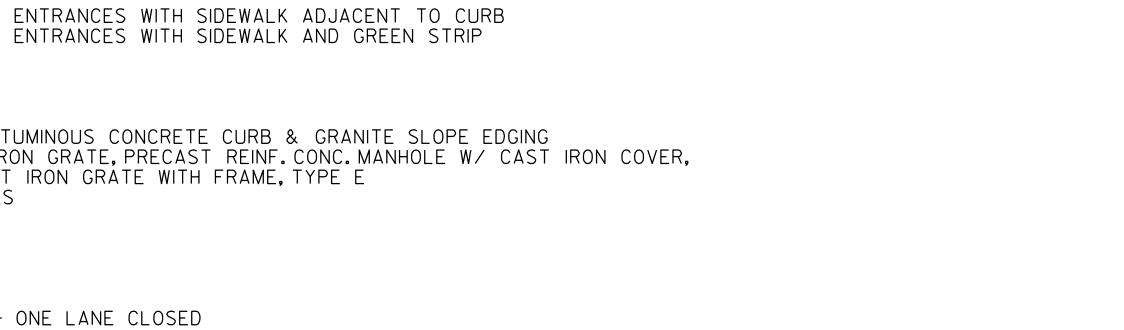
UNLESS OTHERWISE NOTED, ALL DRAWING AND DETAILS ON THE PLANS ARE DRAWN "NOT TO SCALE".

RIGHT-OF-WAY LIMITS, IF APPLICABLE, ARE PROVIDED SOLELY FOR THE CONVENIENCE OF THE STATE AND ITS CONTRACTOR DURING THE COURSE OF THIS PAVING PROJECT. ANY REFERENCES TO OFFSETS ON THESE PLANS ARE APPROXIMATE AND SHOULD NOT BE RELIED UPON FOR ANY OTHER PURPOSES.

	a
	APPROVED Ruth Into DATE 4-7-09
A CONTRACTOR OF	PROJECT MANAGER : TED DOMEY
0.04.04	PROJECT NAME : HARTFORD-NORWICH/NORWICH
	PROJECT NUMBER : STP 2206(1)S/STP 2602(1)S STP EH98(21)/STP HES 0170(4) SHEET I OF 137 SHEETS

STD C-2A C-2B C-3A C-3B C-10 D-3 D-10 D-15	DATE 10/14/2005 10/14/2005 3/10/2008 3/10/2008 2/11/2008 6/1/1994 6/1/1994 6/1/1994	DESCRIPTION PORTLAND CEMENT CONCRETE SIDEWALK, DRIVE ENTRANCE PORTLAND CEMENT CONCRETE SIDEWALK, DRIVE ENTRANCE SIDEWALK RAMPS SIDEWALK RAMPS AND MEDIAN ISLANDS CURBING TREATED GUTTERS REINFORCED CONCRETE DROP INLET TOPS - BITUMINOUS O PRECAST REINF. CONC. CATCH BASIN W/CAST IRON GRATE,
D-20 E-100 E-101 E-102 E-102 E-102 E-102 E-103 E-106 E-108 E-143 E-143 E-145 E-145 E-145 E-146 E-150 E-153 E-153B E-164	3/3/2003 I/2/2004 I/2/2004 5/30/2003 6/30/2003 5/I/2004 3/I/2004 3/I/2004 12/8/2008 8/8/1995 3/II/1997 8/8/1995 3/I6/2004 5/30/2003 9/20/1995 6/I5/2004 3/15/2005 3/29/1999 I2/23/1994 I2/23/1994 I2/23/1994 9/20/1995 5/I/2004 5/I/2004 5/I/2004 5/I/2003 5/20/1999	CAST IRON GRATE WITH FRAME, TYPE D - CAST IRON GRA HIGHWAY CROSSING FOR UNDERGROUND UTILITIES CONSTRUCTION APPROACH SIGNS SIDE ROAD CONSTRUCTION APPROACH SIGNS CONSTRUCTION SIGN DETAILS CONSTRUCTION SIGN DETAILS CONSTRUCTION SIGN DETAILS MAINLINE TRAFFIC CONTROL DIVIDED HIGHWAY - ONE LANE TRAFFIC CONTROL - MISCELLANEOUS DETAILS CONSTRUCTION ZONE LONGITUDINAL DROP OFFS FOR PAVII MAJOR MAINTENANCE OPERATION LANE CLOSURE MINOR MAINTENANCE OPERATION STANDARD SIGN PLACEMENT - CONVENTIONAL ROAD GUIDE SIGN PLACEMENT - MISCELLANEOUS DETAILS MILEMARKER DETAILS - STATE & TOWN HIGHWAYS REGULATORY SIGN DETAILS REGULATORY SIGN DETAILS WARNING SIGN DETAILS
E-104 E-170 E-171A E-172 E-173 E-190 E-191 E-192 E-193 E-194 E-195 ESFM G-1 G-1d G-170 G-170 G-170 G-17b G-19 PSF-1M PSF-3M SB-R6-82	J/20/1995   II/4/1999   8/9/1995   8/9/1995   8/9/1995   6/30/2003   2/1/1999   IO/12/2000   8/18/1995   3/15/2005   6/9/2008   7/I0/1997   I/3/2000   9/27/2002   9/27/2002   1/15/2002   7/I0/1997   7/I0/1997   7/I0/1997   7/I0/1997   7/I0/1997   7/I0/1995	TRAFFIC CONTROL SIGN FOST TRAFFIC CONTROL SIGNALS PEDESTAL POST MOUNTED TRAFFIC CONTROL SIGNALS GENERAL NOTES & DETAILS VEHICLE DETECTOR LOOP DETAILS PULL BOXES AND JUNCTION BOXES RAILROAD CROSSING SIGNS AND PAVEMENT MARKINGS PAVEMENT MARKING DETAILS PAVEMENT MARKING DETAILS PAVEMENT MARKING DETAILS BICYCLE LANE PAVEMENT MARKINGS AND SIGN LAYOUT SHARED USE PATH PAVEMENT MARKINGS AND SIGN DETAIL PERMANENT SNOW FENCE STEEL BEAM GUARDRAIL (50MPH & OVER) - HEAVY DUTY TWISTED END TERMINAL - ANCHOR FOR STEEL BEAM RAIL STEEL BEAM GUARDRAIL (40MPH & LESS) - HEAVY DUTY STEEL BEAM MEDIAN BARRIER - ANCHOR FOR STEEL BEAM MODIFIED ECCENTRIC LOADER TERMINAL (MELT) MODIFIED ECCENTRIC LOADER TERMINAL (MELT) GENERIC GRADING PLANS FOR GUARDRAIL END TERMINALS PERMANENT SNOW FENCE - BRIDGES WITH 2 RAIL ALUMINU PERMANENT SNOW FENCE - BRIDGES WITH 3 RAIL ALUMINU BRIDGE RAILING - HEAVY DUTY STEEL BEAM





VING

١S

# INDEX OF SHEETS

4-6	COMPOSITE TITLE SHEET COMPOSITE INDEX OF SHEETS COMPOSITE PROJECT TIE SHEET COMPOSITE QUANTITY SHEETS COMPOSITE HANDWORK DETAIL SHEETS COMPOSITE TYPICAL PAVEMENT MARKINGS COMPOSITE SIDEWALK PAY LIMITS COMPOSITE TEMPORARY TRAFFIC CONTROL PLAN
12 13-15 16 17-18 19-21 22-23 24 25-69 70-77	SIDEWALK RAMP DETAILS BRIDGE DETAIL SHEETS QUANTITY SHEETS ITEM DETAIL SUMMARY SHEETS DITCH CLEANING SHEET PAVING LAYOUTS
78 79-83 84-86 87-88 89 90-114 115 116 117-118 119-121 122 123-129	QUANTITY SHEETS
30- 3   32- 33  34  35  36  37	NORWICH STP HES 0170(4) TYPICAL SHEETS QUANTITY SHEETS EXIT I3 NB OFF RAMP LAYOUT TRAFFIC SIGN SUMMARY SHEET CROSS SECTIONS TEMPORARY TRAFFIC CONTROL PLAN